

### PRODUCT DATASHEET

Surface mounted down light HYD-226E-10W-3000K/4000K/6000K



## **Application**

- Showroom
- clothing store
- Hallway
- Living room
- Decorative and accent lighting

### **Benefits**

- No stroboscopic, reduce visual damage
- Drive performance is safe and stable, long service life
- Preferably high-light LED chip, uniform light, not dazzling

#### **Features**

- No opening design, easy installation
- The integration of design, installation is convenient
- Frosted aluminum texture, good corrosion resistance

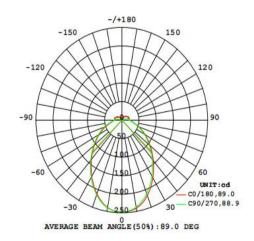



## **Electrical Data**

Nominal wattage (W)	10 W	
Nominal Voltage (V)	220-240 V	
Mains Frequency (Hz)	50-60 Hz	
Nominal Current (mA)	180 mA Max	
LED Driver Current (mA)	300 mA	
LED Driver Voltage (V)	30-42 Vdc	
LED Driver Efficiency (%)	83%	
Power Factor λ	0.55 C	
Total harmonic distortion (%)		
Operating mode	Built in LED driver	

## **Photometrical data**

Luminous flux ±10% (lm)	642 lm	
Luminous efficacy	67 lm/w	
Color temperature	3000 K	
Light color (designation)	Warm White	
Color rendering index Ra	≥80	
Standard deviation of color matching	≤5 SDCM	
Luminous intensity	248 cd	
Flickering	Flicker free	
Beam angle	89 °	



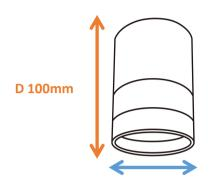


3000K



**Dimensions & Weight** 

Diameter (mm)	80
Height (mm)	100
Product weight (g)	



**D 80mm** 

**Material & Colors** 

Product color	Black / White / Golden		
Housing color	Black / White / Golden		
Body material	Aluminum		
LGP material	PC		
Reflector color	White		
Mercury content	0.0 mg		

**Application & Mounting** 

Ambient temperature range	-20°C - +60 °C		
Temperature range at storage	-25°C - +60 °C		
Type of connection	Screw fixing		
Type of protection	IP20		
Dimmable	No		
Mounting type	Don't open the hole		
Mounting location	Ceiling		
Application environment	Indoor		
Cut size (mm)	No		
LED module replaceable	Not replaceable		
With light source	Yes		



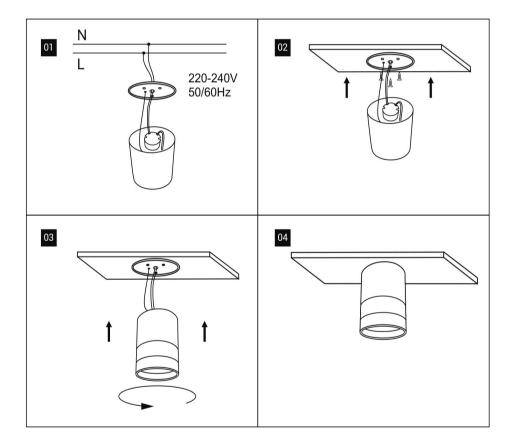
**Certificates & Lifespan** 

Life (h)	50,000	
Certificates	CB CE LVD EMC	
Standards	ISO9001:2015	

## **Logistical Data**

Product code	Dimensions	Pcs/	G.W.	Volume
	(L*W*H)	carton	kg	CBM
HYD-226E-10W	42×24×34.5cm	40		0.03478 m³

# **Installation Method**



## **Disclaimer**

Subject to change without notice. Errors and omission excepted. Always make sure to use the most recent release